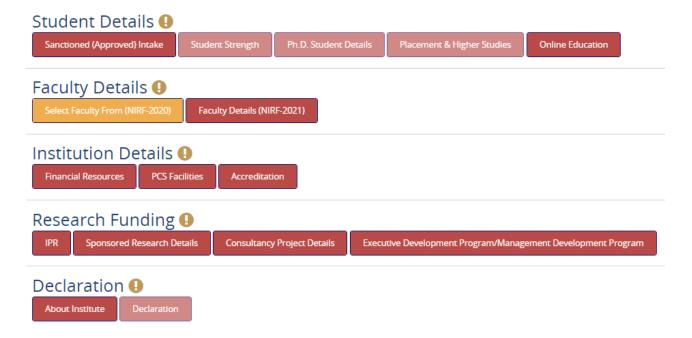
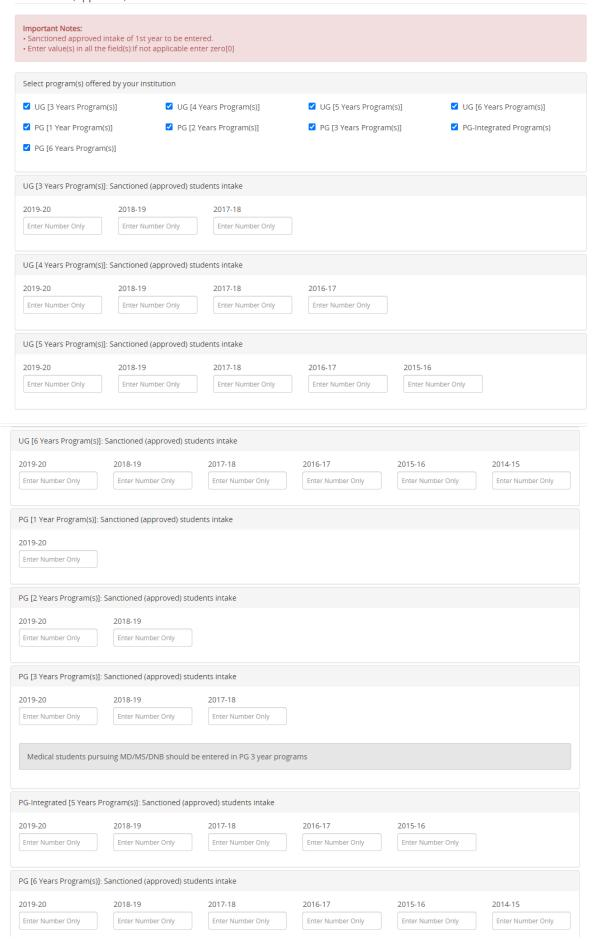
NIRF Screens of Overall Discipline

Home Tab



Sanctioned (Approved) Intake

Sanctioned (Approved) Intake



Student Strength

Total Actual Student Strength (Program(s) Offered by Your Institution)

 Enter value(s) in all the field(s):If not a 	applicable enter zero[0]		
UG [3 Years Program(s)] : All Students	studying in 1st year, 2nd year and 3rd	year.	Total Intake:18
No. of Male Students	No. of Female Studen	ts Tot	tal Students
Within State (Including male & female)	Outside State (Includi	ng male & female) Ou	tside Country (Including male & female)
Economically Backward (Including male	e & female) Socially Challenged (S	C+ST+OBC Including male &	
Note: Students counted under socially Note: Students whose parental income Note: The students receiving full tuition not be entered.	e is less than taxable slab shall be cons	idered under economically backward	l. n fee reimbursements and scholarships shall
Note: Sum of Students Receiving full to are not receiving full tuition fee reimbo			Fund, Private Bodies and No. of Students who d Socially Challenged students
No. of students receiving full tuition fee reimbursement from the State and Central Government	No. of students receiving full tuition fee reimbursement from Institution Funds	No. of students receiving full tu fee reimbursement from the Private Bodies	uition No. of students who are not receiving full tuition fee reimbursement

Ph.D. Student Details

Ph.D Student Details

Important Notes

- Full-time Ph.D. program in your institution as in the academic year 2019-20 should be entered. For examples, total no. of students who are still pursuing PhD are 65 and students enrolled in the PhD program in 2019-20 are 15 ,then total no. of full time PhD students will be 80(15+65)
- Please note that your own faculty registered for Ph.D. in some other institutions or even in your own institution should not be counted and entered.
- \bullet Do not enter students enrolled in PhD program in the academic year 2020-21.
- Enter value(s) in all the field(s):If not applicable enter zero[0]

Total Full time Stud	ents	Total Part time Stude	ents	Total Students	
Graduated Ph.D Stu	udent Details (Including Int	egrated Ph.D)			
		D.Students as reflected in the			
		D.Students as reflected in the			ur Institution. /Awarded (Including Integrate

Placement & Higher Studies

Placement & Higher Studies

Program(s) offered by your institution are as follows (As per your selection in sanctioned (approved) intake)

Important Notes:

- Median Salary per annum should be entered.
 To calculate median salary of placed graduates, arrange the salaries of placed graduates in order from smallest to largest value. If there is an odd number of salaries of placed graduates, the median is the middle value. If there is an even number of salaries of placed graduates, the median is the average of the two middle values.
- For example, if 100 students were placed, arrange all 100 students' salaries from smallest to largest and find the middle value. This is the median salary of the placed graduates for the respective year.

 For more clarity, please read data definitions available on home page.
- Enter value(s) in all the field(s):If not applicable enter zero[0]

UG [3 Year Program(s)]: Placement & higher studies for previous 3 years

Academic Year	No. of first year students intake in the year	No. of first year students admitted in the year	Academic Year	No. of students admitted through Lateral entry	Academic Year	No. of students graduating in minimum stipulated time	No. of students placed	Median salary of placed graduates per annum (Amount in Rs.)	Median salary of placed graduates per annum (Amount in Words)	No. of students selected for Higher Studies
2015-16			2016-17		2017-18				In Words	
2016-17			2017-18		2018-19				In Words	
2017-18	60		2018-19		2019-20				In Words	

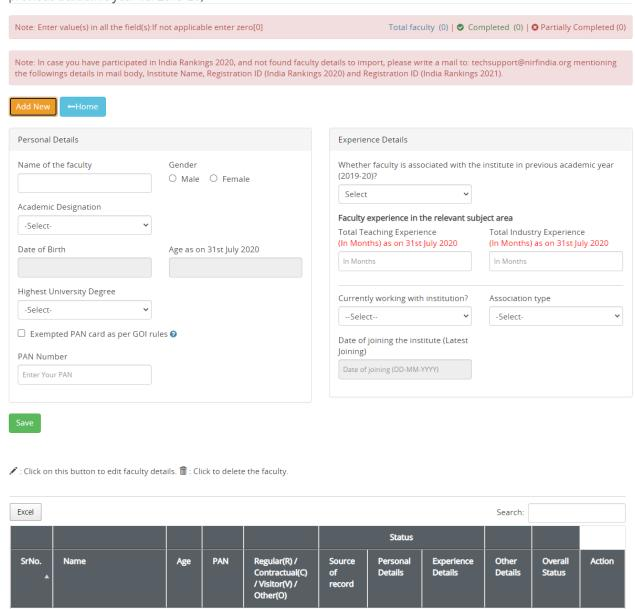
Online Education

Online Education

Note:Enter value(s) in all the field(s):If not applica	able enter zero[0]		
Online Education			
Does all programs/courses were completed or -Select- -Select-	n time.		
2. Measures taken to complete the syllabus of co	ourses and programs.		
			li de
3. The period of delay in completion of syllabus (in months).		
4. The period of delay in conducting exams (in m	ionths).		
Portal Name	No. of students offered online courses which have credit transferred to transcript	Total no. of online courses which have credit transferred to the transcript	Total no. of credits transferred to transcript
Swayam			
Any other			
Portal Name	No. of students offered online courses which have credit transferred to transcript	Total no. of online courses which have credit transferred to the transcript	Total no. of credits transferred to transcript
Add			
6. No. of courses developed and available online	on Swayam platform by your institution facul	ity	
Save & Next			←Home

Faculty Details (India Rankings 2021)

Faculty Details (India Rankings 2021)(Please enter the details of faculty who has worked with institution in the previous academic year i.e. 2019-20)



No data available in table

Financial Resource Utilisation

Financial Resources: Utilized Amount for the Capital & Operational Expenditure in previous 3 years

Note:Enter value(s) in all the field(s):If not applicable enter zero[0]

Annual Capital Expenditure (Excluding expenditure on construction of new buildings)

Financial Year		2019-20	2018-19	2017-18
		Utilized Amount	Utilized Amount	Utilized Amount
Library	Amount in Rupees			
	Amount in Words	In words	In words	In words
New Equipment for Laboratories	Amount in Rupees			
	Amount in Words	In words	In words	In words
Engineering Workshops (Equipment, tools and accessories procured for workshop as per the need of curricula)	Amount in Rupees			
	Amount in Words	In words	In words	In words
Studios	Amount in Rupees			
	Amount in Words	In words	In words	In words
Other expenditure on creation of Capital Assets	Amount in Rupees			
(excluding expenditure on Land and Building)	Amount in Words	In words	In words	In words

Annual	Operational	Expenditure

Financial Year		2019-20	2018-19	2017-18
		Utilized Amount	Utilized Amount	Utilized Amount
Salaries (Teaching and Non Teaching staff)	Amount in Rupees			
	Amount in Words	In words	In words	In words
Maintenance of Academic Infrastructure or consumables and other running expenditures (excluding maintenance of	Amount in Rupees			
hostels and allied services,rent of the building, depreciation cost, etc)	Amount in Words	In words	In words	In words
Seminars / Conferences / Workshops etc.	Amount in Rupees			
	Amount in Words	In words	In words	In words

Save & Next ←Home

PCS Facilities

PCS Facilities

pps/Toilets.	
O Yes, more than 60% of the buildings	O Yes, more than 40% of the buildings
O Not available	
s, includingwheelchairs and transportation from on	e building to another for handicapped students?
ed toilets for handicapped students?	
Yes, more than 60% of the buildings	O Yes, more than 40% of the buildings
O Not available	
	Not available Not available Not available Not available Not available Not available Yes, more than 60% of the buildings

Save & Next

← Go Back

Accreditation

Accreditation NBA Accreditation 1. Does your institute have a valid NBA Accreditation? YES Total number of programs (whose two batches have passed out) in the institution/department Name of the accredited program Valid from Valid upto Accreditation Status Accreditation 1. Does your institute have a valid NAAC Accreditation? YES Valid from Valid upto CGPA Save & Next



IPR

PR				
Calendar year	2019	2018	2017	
No. of Patents Published				
No. of Patents Granted				

Sponsored Research

Sponsored Research Details

Important Notes

- Please make sure that the amount mentioned in various years is actually the amount received during that year and not the sanctioned budget of the project.
- Fellowship / Scholarship amount received should not be included in research funding.
- Under process / consideration projects should not be included in the data provided.
- Self-funded (Institute / Society) funded projects should not be included.
- Enter value(s) in all the field(s):If not applicable enter zero[0]
- Sponsored Research & Consultancy projects from well known established companies are to be entered.
- Research funding coming from recognised government agencies/foundations and established companies should only be entered.

Sponsored Research Details			
Financial Year	2019-20	2018-19	2017-18
Total no. of Sponsored Projects			
Total no. of Funding Agencies			
Total Amount Received (Amount in Rupees)			
Amount Received in Words	In words	In words	In words
		1	

Save & Next

←Home

Consultancy Project

Consultancy Project Details

Important Notes:

- Please make sure that the amount mentioned in various years is actually the amount received during that year and not the sanctioned budget of the project.
- Self- Sponsored Consultancy projects (Institute/ Society) should not be counted and entered.
 Enter value(s) in all the field(s):If not applicable enter zero[0]

- Sponsored Research & Consultancy projects from well known established companies are to be entered.
 Consultancy other than your institution should only be entered and consultancy of any sister institution shall not be entered.

Consultancy Project Details			
Financial Year	2019-20	2018-19	2017-18
Total no. of Consultancy Projects			
Total no. of Client Organizations			
Total Amount Received (Amount in Rupees)			
Amount Received in Words	In words	In words	In words
	'		

Save & Next

Executive Development Programs/Management Development Programs

Executive Development Programs/Management Development Programs

- No bachelors programme should be counted and entered.
- Amount received should not include Lodging & Boarding Charges.
 The amount mentioned for various year is total amount received through executive education programmes for that particular year.
- Enter value(s) in all the field(s):If not applicable enter zero[0].
- Faculty Development Programs shall not be entered.

xecutive Development Program/Management Development Programs			
Financial Year	2019-20	2018-19	2017-18
Total no. of Executive Development Programs/ Management Development Programs			
Total no. of Participants			
Total Annual Earnings (Excluding Lodging & Boarding Charges)(Amount in Rupees)			
Total Annual Earnings in Words	In words	In words	In words

About Institute



Declaration

11111	UU	La	III.	IN	tes:

•It is the responsibility of Nodal officer to ensure that data updated by NIRF team is correct. And if data updated by team is incorrect, nodal officer should send a mail before rankings are announced. No such complaints will be entertained after the release of ranks.

Student Details Preview
☐ Faculty Details Preview
☐ Facilities Preview
PCS Facilties (Preview)
Research Funding Preview

Declaration

Terms and Conditions for Data Submission and Declaration

Purpose

The objective of National Institutional Ranking Framework (NIRF) under MHRD, Government of India is to provide a platform for ranking of institutions across the country. The methodology draws from the overall recommendations and broad understanding arrived at by a Core Committee set up by MHRD to identify the broad parameters for ranking various universities and institutions. The parameters broadly cover "Teaching, Learning and Resources," "Research and Professional Practices," "Graduation Outcomes," "Outreach and Inclusivity," and "Perception".

Scope and Intent

_As the Nodal Officer of the Institution desirous on participating in the ranking exercise, you assert that you are authorised by your institution to enter into a

☑ Agree & Preview